


DVR Systems


Zsight Update Published May 27, 2014

This new update has several major changes.

1. Zsight now requires the user to create an account and login. Each device ID can only be assigned to one user account.



DVR Systems

 Sign Up

Email

This will be your Email

Password

Confirm password

Password need to be 6~20 characters

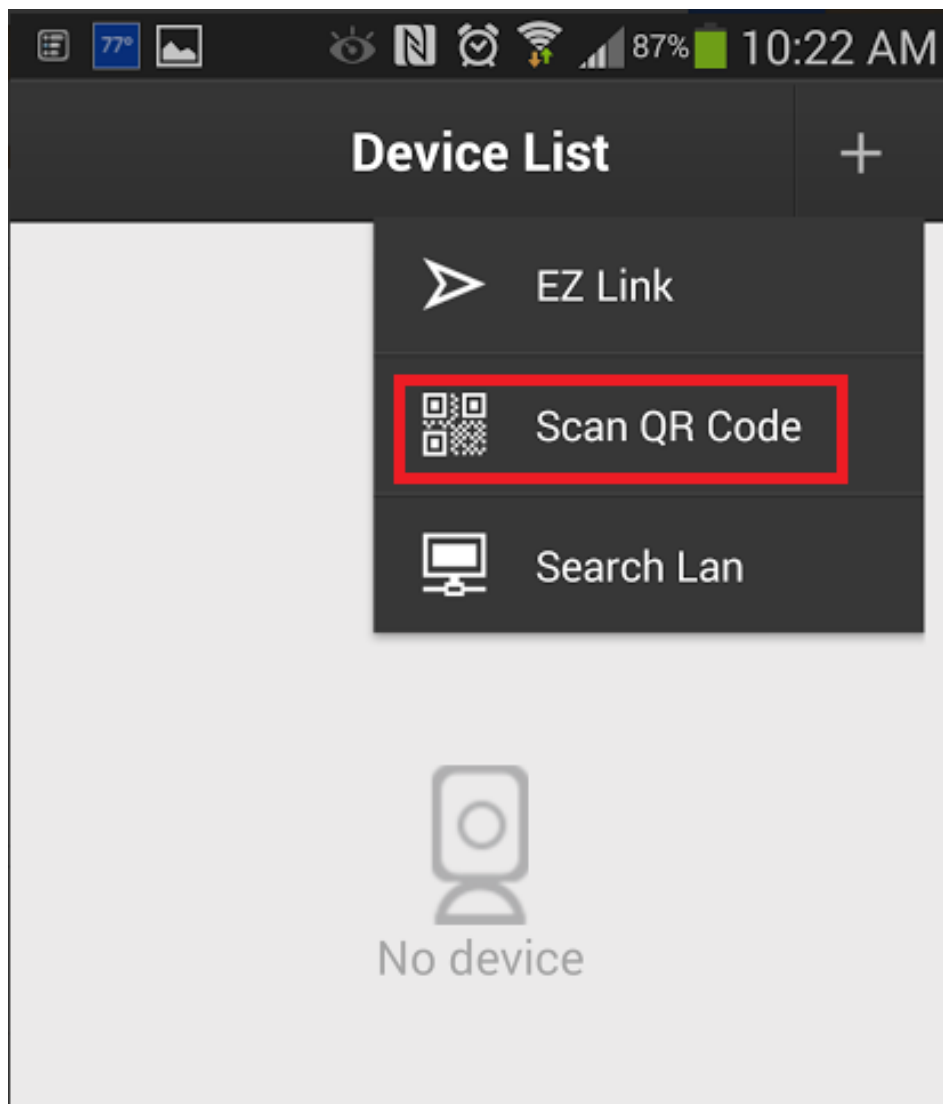
Sign Up

2. You will also need to rescan the QR code on your camera to add it to the app. You must now be at the location of the camera to add the device to your Zsight application.

Tap the **[+]** icon in the upper right-hand corner.

Tap **Scan QR Code** from the list that appears. (The EZ Link is for future products.)

DVR Systems



Scan the QR code on your camera or NVR.

DVR Systems



Scan QR Code

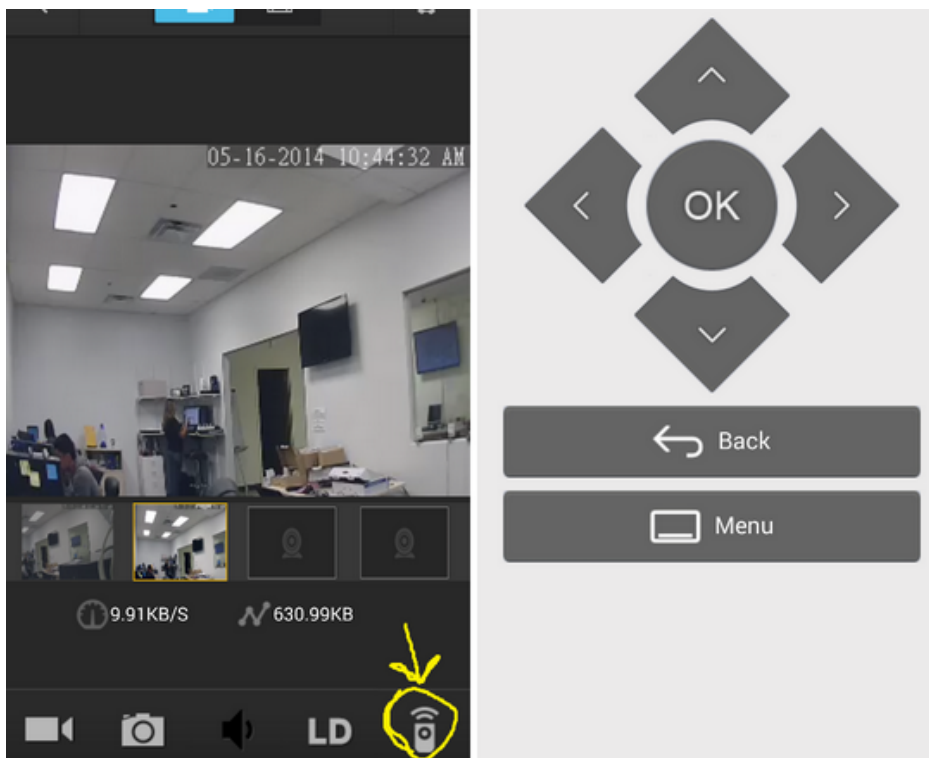
Aim camera at QR code, It will scan automatically.



Important: If you update the application, you will need to re-add your cameras. You must be at the location of the camera to re-add it.

Also, the new app has a remote control feature that you can use when your phone is on the same Wi-Fi as the NVR.

DVR Systems



Unique solution ID: #1320

Author: Amanda

Last update: 2015-03-27 15:10